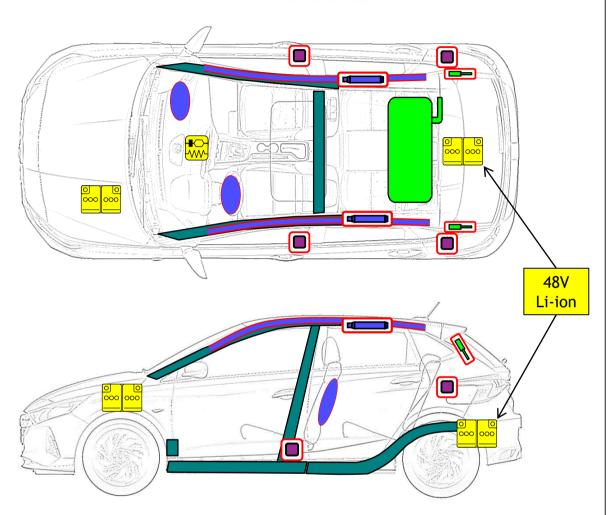


Hyundai i20 mild hybrid 48V 5 doors From August 2020







	Airbag		Stored gas inflator		Seat belt preten- sioner		SRS control unit		Pedestrian protection active system
2	Automatic rollover protection system	8	Gas strut/ Preloaded spring		High strength zone		Zone requiring special attention		
000 000	Battery low voltage	HH	Ultra capacitor, low voltage		Fuel tank		Gas tank		Safety valve
0 0	High voltage battery pack	1	High voltage power cable/ component	9	High voltage disconnect	0	Fuse box disabling high voltage system	<u> </u>	Ultra capacitor, high voltage
		ID No.		Version No.		Version date		Page	

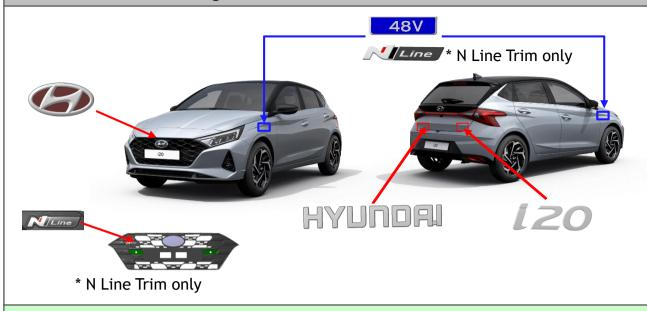
01

NLH-BC3-RSM-01-202104

1 of 4

04/2021

1. Identification / recognition

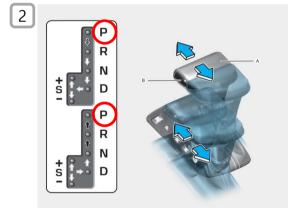


2. Immobilisation / stabilisation / lifting

■ Immobilisation

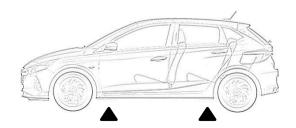



Pull up the parking brake as far as possible



If automatic transmission: move shift lever to parking position (P)

■ Lifting positions at car underbody: ●





ID No.	Version No.	Version date	Page
NLH-BC3-RSM-01-202104	01	04/2021	2 of 4

3. Disable direct hazards / safety regulations

■ Access to 12V battery





12 V



Pull the release lever to unlatch the hood. The hood should pop open slightly.



Raise the hood slightly, push the secondary latch up (1) inside of the hood center and lift the hood (2)



000 000 12 V

■ Disabling procedure

1 Turn the ignition switch off



2 Disconnect the negative(-) terminal




3 Disconnect the positive(+) terminal

■ Access to 48V battery






48 V (Li-ion)



After opening the trunk, remove the luggage cover



After opening the luggage cover board remove luggage foam.



There is inlet/outlet duct and 48V battery system.

■ Disabling procedure

- (1) Wait about 10 minutes after you turn off the engine.
- ② Disconnect the (-) cable from 12V battery in the hood.
- ③ Disconnect the 12V (+) cable from 48V Battery pack.
- 4 Disconnect the 48V (-) cable and (+) cable in order.
- (5) Disconnect the BMS EXTN wire.

4. Access to the occupants

■ Glass

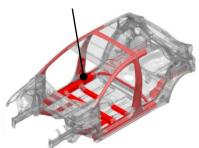
1: Laminated 2-5: Tempered





■ Vehicle body

Hardened Steel



ID No.	Version No.	Version date	Page
NLH-BC3-RSM-01-202104	01	04/2021	3 of 4

5. Stored energy / liquids / gases / solids

■ Fuel Tank

40ℓ

■ Battery

000 000

12 V

000 000

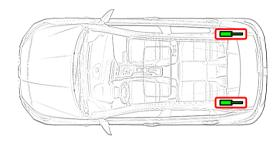
48 V (Li-ion)

6. In case of fire

■ Gas Strut



· Risk of missile effect of tailgate.

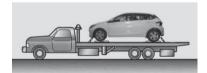


7. In case of submersion

Do not touch any of the 48V components or cables, as doing so poses an electrocution hazard. Work on the vehicle only after the vehicle has been pulled out of the water.

8. Towing / transportation / storage

■ OK







[A]:Dolly

■ NOT OK





ID No.	Version No.	Version date	Page
NLH-BC3-RSM-01-202104	01	04/2021	4 of 4