

Hyundai Staria

Van, 3 seater, 5 doors From July 2021

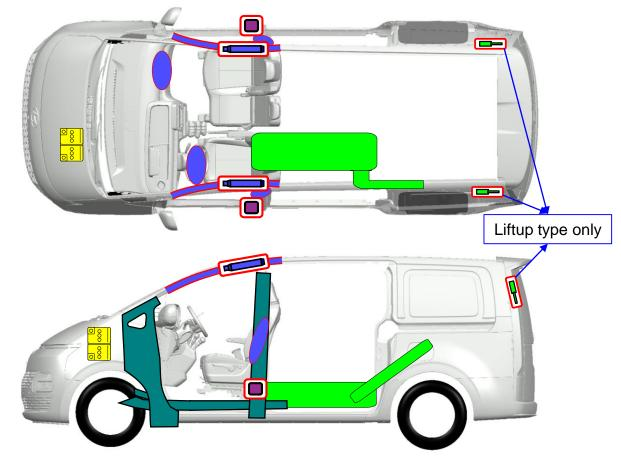












	Airbag		Stored gas inflator		Seat belt pretensioner		SRS control unit	P O-	Pedestrian protection active system
	Automatic rollover protection system		Gas strut / Preloaded spring		High strength zone		Zone requiring special attention	4	High voltage component
000 000	Battery low- voltage	HH	Ultra-capacitor, low voltage		Fuel tank		Gas tank		Safety value
0 0	Battery pack, high-voltage	2	High voltage power cable		High voltage device that disconnects		Fuse box disabling high voltage	 	High voltage ultra capacitor

1. Identification / recognition





STARIA

Car model name







Brand Emblem





Brand Emblem

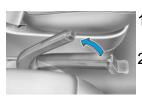
2. Immobilisation / stabilisation / lifting

Immobilisation









- 1. Move the shift lever to the N(MT) / P(AT/SBC)
- 2. Pull the switch to set the parking brake.



AT(SBC)



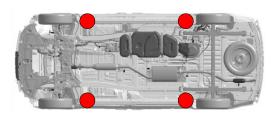


- 1. push the P button
- 2. Pull the switch to set the parking brake.



■ Lifting positions at car underbody







Do not place cribbing such as wooden blocks or rescue air lifting bags under the exhaust system, fuel system or high voltage power cables. The failure will cause of fire, electric shock or gas leak.

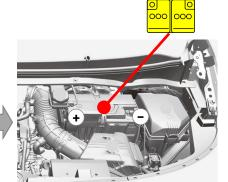
3. Disable direct hazards / safety regulations

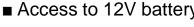
■ Access to 12V battery





12 V







- 1. Pull the release lever to unlatch the hood. The hood should pop open slightly.
- 2. Go to the front of the vehicle, raise the hood slightly, push the secondary latch (1) up side and lift the hood (2).
- Battery in the engine room

- Disabling procedure
 - 1 Turn the ignition switch off



(2) Disconnect the negative(-) terminal



(3) Disconnect the positive(+) terminal

■ Glass

1: Laminated 2-5: Tempered





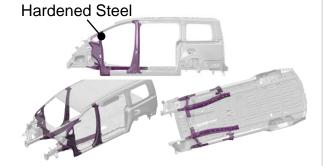
■ Steering column adjustment

Manual type



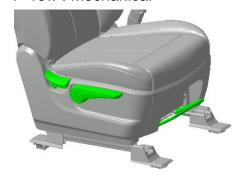
- Pull down the lock release lever(1)
- Adjust the steering wheel angle (2) and height(3)

■ Vehicle body




■ Seat adjustment

1st row: Mechanical



5. Stored energy / liquids / gases / solids

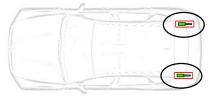


6. In case of fire

■ Gas Strut

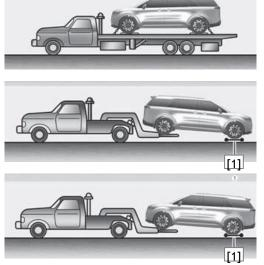


Risk of missile effect of tailgate.
(Liftup type only, not applied for twinswing type)



8. Towing / transportation / storage

OK:



Not OK:





[1] : Dolly

Notice: AWD (All Wheel Drive) vehicle must be towed with all wheels off the ground, either on a flatbed tow truck or using dollies.

01